fischer bolt anchor FXA

Cost efficient fixing with ETA assessment for non-cracked concrete



- Safe function and easy installation
- Assortment: M8 M16 available in zinc-plated steel and stainless steel A4

Recommendation



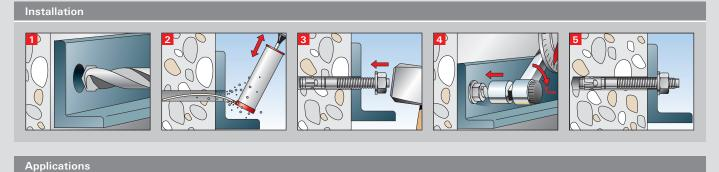
Suitable for the following building material: non-cracked concrete


Approvals



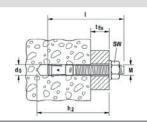


fischer Bolt anchor FXA Cost efficient fixing with ETA assessment for non-cracked concrete









Assortment bolt anchor FXA												
	ArtNo.		Approval	Drill diameter	Min. drill hole depth for push through	Anchor length	length Embedment depth with respective usable length		Washer (outer diameter x thickness)	Thread	Width across nut	Sales unit
	Zinc-plated Stainless steel steel			installation								
				do	h ₂	I	h _{ef}	t _{fix}		М	\odot SW	
ltem	gvz	A4	ETA	[mm]	[mm]	[mm]	[mm]	[mm]	[mm]	[mm]	[mm]	[pcs]
FXA 8/5 x 66	523129	-		8	61	66	40	5	16 x 1,6	M 8 x 34	13	50
FXA 8/10 x 71	523131	523270		8	66	71	40	10	16 x 1,6	M 8 x 39	13	50
FXA 8/30 x 91	523132	523271		8	86	91	40	30	16 x 1,6	M 8 x 59	13	50
FXA 8/50 x 111	523222	523272		8	106	111	40	50	16 x 1,6	M 8 x 79	13	50
FXA 10/10 x 86	523133	523273		10	78	86	50	10	20 x 2	M 10 x 46	17	50
FXA 10/20 x 96	523134	523274		10	88	96	50	20	20 x 2	M 10 x 56	17	50
FXA 10/30 x 106	523223	-		10	98	106	50	30	20 x 2	M 10 x 66	17	50
FXA 10/50 x 126	523135	523276		10	118	126	50	50	20 x 2	M 10 x 86	17	20
FXA 10/100 x 176	523136	-		10	168	176	50	100	20 x 2	M 10 x 136	17	20
FXA 12/10 x 106	523137	523277		12	95	106	65	10	24 x 2,5	M 12 x 59	19	20
FXA 12/20 x 116	523138	523278		12	105	116	65	20	24 x 2,5	M 12 x 69	19	20
FXA 12/30 x 126	523139	-		12	115	126	65	30	24 x 2,5	M 12 x 79	19	20
FXA 12/50 x 146	523141	523304		12	135	146	65	50	24 x 2,5	M 12 x 99	19	20
FXA 12/100 x 196	523142	-		12	185	196	65	100	24 x 2,5	M 12 x 149	19	20
FXA 16/25 x 145	523143	523305		16	129	145	80	25	30 x 3	M 16 x 86	24	10
FXA 16/50 x 170	523144	523306		16	154	170	80	50	30 x 3	M 16 x 105	24	10
FXA 16/100 x 220	523145	-		16	204	220	80	100	30 x 3	M 16 x 164	24	10

Loads and Accessories

Bolt anchor FXA zinc plated steel/stainless steel A4

Permissible loads of a single anchor in non-cracked normal concrete (concrete compression zone) of strength class C20/25 (~B25) 1) 2) 3)										Minimum spacings while reducing the load	
	Material fixing element	Min. member thickness	Effective anchorage depth	Installation torque	Permissible tensile load	Permissible shear load		ge distance edge) for	Required spacing for	Min. spacing	Min. edge distance
literer		h _{min}	h _{ef}	T _{inst}	N _{perm} ⁴⁾	V _{perm} 4)	Max. tension load c	Max. shear load c	Max. load s	s _{min} 5)	c _{min} 5)
ltem		[mm]	[mm]	[Nm]	[kN]	[kN]	[mm]	[mm]	[mm]	[mm]	[mm]
FXA 8	gvz A4	100	40	15 10	4,8	6,1	90	90	120	40	45
FXA 10	gvz A4	100	50	30 20	6,3	8,5	90	125	150	70	55
FXA 12	gvz A4	120	65	50 35	9,9	14,3	135	190	200	70	70
FXA 16	gvz A4	160	80	100 80	16,7	26,9	170	310	240	120	90

For the design the complete assessment ETA-13/0772 has to be considered. 6)

1) The partial safety factors for material resistance as regulated in the assessment as well as a partial safety factor for load actions of γ L = 1.4 are considered. As an single anchor counts e.g. an anchor with a spacing s \geq 3-hef and an edge distance c \geq 1.5-hef.

Accurate data see assessment. 2) For higher concrete strength classes up to C50/60 higher permissible loads may be possible.

3) Drill method hammer drilling.

4) For combinations of tensile loads and shear loads or for shear loads with lever arm (bending moments) as well as reduced edge distances or spacings (anchor groups) we recommend to use our anchor design software Fixperience - Module C - Fix.

5) Minimum possible axial spacings resp. edge distance while reducing the permissible load.
6) The given loads refer to the European Technical Assessment ETA-13/0772, issue date 27th September 2017. Design of the loads according ETAG 001, Annex C, Method A (for static resp. quasi-static loads).

Accessories

Bolt anchor setting tool FA-ST



Art.Nr. 541891 Art.Nr. 541892

The fischer setting tool FA-ST is used for the insertion and pre-tightening of bolt anchors. Final control of the installation torque has to be done with the help of a torque wrench.

Energy-saving installation: Can be used on walls, ceilings, and floors without the plug falling out. The projecting thread is not damaged during hammering.

Fast and easy installation: Set more anchors in the same amount of time.

Safe installation without damage to the fixture when installing stainless steel railings, for example.

Setting tool FABS

Art.Nr. 077937

- The fischer setting tool FABS is used for the mechanical installation. The SDS adapter enables the insertion of bolt anchors with the aid of a hammer drill.
- Can be used for the application on the wall, ceiling and floor.
- Quick and simple application: set more anchors in the same time.
- Safe application without damaging the attachment part.

fischer FIXPERIENCE The design and information software suite



- The modular design program includes engineering software and application modules.
- The software is based on international design standards (ETAG 001, EC1, EC2, EC3 and EC5), including the national application documents. All common force and measurement units are available.
- Incorrect input will be recognized and the software gives tips to get a correct result. This ensures a safe and reliable design every time.
- The graphical display can easily be rotated through 360°, panned, tilted or zoomed as required.
- The 3D display gives a detailed and realistic image.
- The "live update" feature helps to keep the program up to date ensuring you are always working with the latest version.
- Free download and updates at www.fischer.de/fixperience-en

Our service to you



We are available to you at any time as a reliable partner to offer technical support and advice:

- Our products range from chemical resin systems to steel anchors through to nylon anchors.
- Competence and innovation through own research, development and production.
- Global presence and active sales service in over 100 countries.
- Qualified technical consulting for economical and compliant fastening solutions. Also on-site at the construction site if requested.
- Training sessions, some with accreditation, at your premises or at the fischer academy.
- Design and construction software for demanding applications.

This is what fischer stands for



FIXING SYSTEMS



AUTOMOTIVE SYSTEMS



FISCHERTECHNIK



CONSULTING

See the extensive main catalogue or visit our website at www.fischer-international.com for information about the complete fischer range

fischerwerke GmbH & Co. KG Klaus-Fischer-Straße 1 · 72178 Waldachtal Germany Phone +49 7443 12-0 · Fax +49 7443 12-4220 www.fischer-international.com · info@fischer.de

